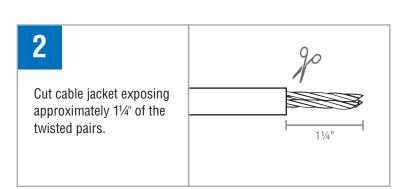
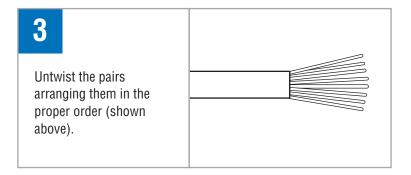
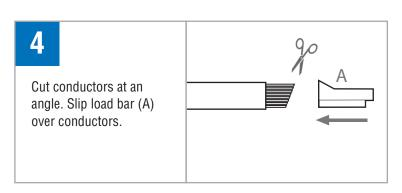


Components. 1. Cable (not included) 2. Load Bar (A) 3. Plug Housing (B)

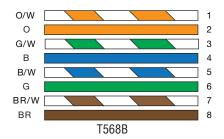




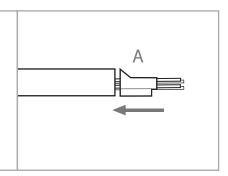


CON3095 INSTALLATION 2-Piece RJ45 Connectors for Solid Cat6 These RJ45 Connectors are perfect for use with Solid Cat6 cable and

These RJ45 Connectors are perfect for use with Solid Cat6 cable and makes for quick, reliable terminations. With the 2-piece design, these connectors make installation easier than ever.



Push load bar (A) until it hits the jacket and the conductors are exposed at the other end.



Cut excess wire at the end of the load bar (A).

Insert into plug housing
(B). Push forward until conductors engage their openings.

